

Live a vibrant life.

There's a vibrant feeling about the new KONA. It's a youthful, playful design that stirs the senses and invites closer examination of its capabilities. Step inside, start the engine and KONA stirs to life to deliver exceptional dynamic performance. From front to back, KONA has been extensively enhanced to meet the needs of customers who lead active lifestyles.

Your style, your way.

The new KONA has a confident, modern style that has a way of always fitting in anywhere your travels may take you. Whether you're on a downtown dinner date or driving down a country road, KONA makes you feel perfectly at home.









Designed to be different.

KONA's powerful lines grab your attention from any angle. The design is strong and stable is reinforced at every turn including the armor-like cladding over the wheel arches. Extending into the rocker panels and both bumpers, this lower body cladding provides practical protection against stones and other road debris.



^{*}The images shown are for illustrative purposes only. Please contact your local Hyundai dealer for more information.

Style it to define your drive.

One look and you can tell that the new KONA is slightly ahead of its time. Futuristic? Definitely but there's nothing too radical about it: It's design innovation done just right. The geometry is sophisticated with plenty of interesting high-tech details like the LED lighting technology and the catchy-looking alloy wheels to delight and fascinate the eye.

Newly sculpted front end projects a sporty, muscular look



LED positioning lamps and LED DRLs



Dynamic new range of alloy wheels



Sleek new tail lamps







An interior unlike any other.

Life is just so much easier with KONA. It offers plenty of cabin space to keep everyone comfortable and ample amounts of storage space. For added versatility, KONA's 60:40-split back seats can be folded down to make room for just about any type of cargo.

*The images shown are for illustrative purposes only. Please contact your local Hyundai dealer for more information.

10.25" LCD cluster USB charger





8" Audio display with Digital Audio Broadcast (DAB)



60:40 split-folding rear seat













An impressive performance.

From the moment you step on the accelerator to unleash KONA's full potential, you will be smiling at the surge of quiet, clean power. KONA's power plants are third generation which means they benefit from the very latest technologies that improve their efficiency, reliability and, most importantly, your driving enjoyment.

Smartstream G1.0 T-GDi

Maximum Power ps/6,000 rpm


17.5 Maximum Torque kg·m/1,500-4,000 rpr



Bring your sense of adventure.

KONA's advanced control systems give you the confidence to drive down less travelled roads or in poor weather conditions.





Drive Mode

The Drive Mode selector offers a choice of three different settings to suit your personal preferences. Drive Mode automatically modifies the gear shift schedule to transform KONA's personality into frugal, fast or just plain normal.



Driving in Eco Mode is guaranteed to save you money at the fuel pump.



SPORT Mode

Sport Mode is made for those times when you just feel like letting it go. With Sport Mode dialed in, KONA responds with energetic enthusiasm, the pace quickens and the fun begins.



NORMAL Mode

Normal is a happy place to be as it puts you at the half-way point between Eco and Sport. Offering the best of both, this setting delivers perfectly relaxed, everyday driving performance.





KONA N Line.

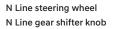
KONA N Line maximizes the sporty factor with an appearance package that really stands out. Both the front and rear ends get the special N Line makeover as do the 18" diamond cut wheels and side cladding. The cabin abounds with N Line exclusive touches to tell the world that this is no ordinary KONA. Meatier brakes and a sportstuned suspension enhance ride, handling and stopping performance.














N Line seats with red accent stitching



*The images shown are for illustrative purposes only. Please contact your local Hyundai dealer for more information.

KONA Hybrid.

KONA's advanced hybrid technologies do more than just reduce emissions, they also help promote a quieter, smoother ride. With the nearly silent running electric motor providing powerful assistance, the 1.6 GDi engine doesn't have to work as hard. This results in a noticeable reduction of noise, vibration and harshness. In the simplest terms, KONA's hybrid technologies will leave you smiling.



Best-in-class fuel economy

 $39\ell/100 \text{ km} \quad \text{$\frac{1}{2}$} + \text{$\frac{1}{2}$} + \text{$\frac{1}{2}$} + \text{$\frac{1}{2}$}$



8" Audio display with Digital Audio Broadcast (DAB) 18" Alloy wheels







Hyundai SmartSense





Conventional Cruise Control

More safety and less stress. The ability to maintain road speed without the need for continuous driver pressure on the accelerator.

Forward Collision-Avoidance Assist (FCA)

If there's danger of a collision with a car or a pedestrian, FCA's front camera gives you an early warning and, if necessary, FCA automatically applies the brakes to prevent the collision.





Lane Keeping Assist (LKA) / Lane Following Assist (LFA)

LKA/LFA keep you safely centered within the lane using its front view camera to monitor lane markers.

On detecting an unintentional lane departure, a warning is triggered and, if necessary, LKA will automatically provide corrective steering input to keep you within the lane.

Parking Distance Warning (PDW)

Proximity sensors in the rear bumpers warn you if you're too close so you can avoid scratches and park safer. *Available on Executive Models Upwards.

Features

KONA Wheels



16" Steel wheel & Wheel cover



16"Alloy wheel
*Available on Comfort Plus Models



17" Alloy wheel
*Available on Executive Models



18" Alloy wheel



Cascading grille



Projection headlamps



Rear combination lamps (bulb type)



8" Touch screen display



10.25" Supervision cluster



Manual air conditioning system



Full auto air conditioning system
*Available on Executive Models Upwards

KONA Hybrid Wheels



18" Alloy wheel

KONA N Line Wheel



18" Alloy wheel





N Line specific LED headlamps



N Line specific front bumper with grille



N Line specific rear bumper with twin tip muffler



Front USB port with tray



Heated seats



N Line specific side emblem



N Line specific side sill moulding



N Line red-color accent AC vents

Interior colors





Black one-tone interior







N Line Black one-tone interior (Red point)

Exterior colors

Chalk White



Cyber Gray



Galactic Gray*



Dark Knight*



Phantom Black



Ignite Flame*



Pulse Red*



Surfy Blue*



Dive in Jeju*



Misty Jungle*

*Optional two-tone roof available in Phantom Black

Specifications

Туре	KONA Hybrid			
	Smartstream G1.0 T-GDi	1.6 GDi Electric motor		
Engine type	3-Cylinder DOHC	4-Cylinder	Motor Type	Permanent Magnet Synchronous Motor(PMSM)
Displacement (cc)	998	1,580	Max. Power (kW)	32
Max. Power (ps / rpm)	120 / 6,000	105 / 5,700	Max. Power (ps)	43.5
Max. Torque (kg·m / rpm)	17.5 / 1,500~4,000	15.0 / 4,000	Max. Torque (Nm)	170
Brakes				
Front	Ventilated discs			
Rear	Solid discs			
Suspension				
Front	MacPherson strut			
Rear	Coupled T-Beam Axle (2WD)	Multi-link Type (2WD)		
Tire				
	205/60R16, 215/55R17, 235/45R18	5R17, 235/45R18 225/45R18		
Dimensions				
Head room (mm) Front (w / Sunroof) / Rear	1,005 (965) / 961			
Leg room (mm) Front / Rear	1,054 / 893			
Shoulder room (mm) Front / Rear	1,409 / 1,385			

- The above values are results from internal testing and are subject to change after validation.
- Some of the equipment illustrated or described in this catalog may not be supplied as standard equipment and may be available at extra cost.
- Hyundai Motor Company reserves the right to change specifications and equipment without prior notice.
- The color plates shown may vary slightly from the actual colors due to the limitations of the printing process.
- Please consult your dealer for full information and availability on colors and trims.



1,565 (1,575)²

Overall height (Including roof rack)

Wheel tread* 1,559 (1,565)¹

Overall width 1,800

Wheel base 2,600

Overall length 4,205 (4,215)²

• KONA: *Wheel tread • 16" Alloy wheel (Front / Rear): 1,575 / 1,584 • 17" Alloy wheel (Front / Rear): 1,563 / 1,572 • KONA Hybrid: *Wheel tread • 16" Alloy wheel (Front / Rear): 1,576 / 1,589





Wheel tread* 1,568 (1,577)¹

31



Hyundai Ireland

www.hyundai.ie GEN. LHD 2011 ENG. WD Copyright © 2021 Hyundai Motor Company. All Rights Reserved.